

PREVOST SLIDEOUT 2000-PRESENT

ERIC DEGEORGE, CSM SOUTHEASTERN REIGON

Agenda



- DISCUSS MULTIPLE GENERATIONS OF SLIDE OUT CONTOLS
- TIPS FOR MAINTAINENCE OF SLIDE OUT FOR BEST PERFORMANCE
- QUESTIONS

GEN 1 SLIDEOUT

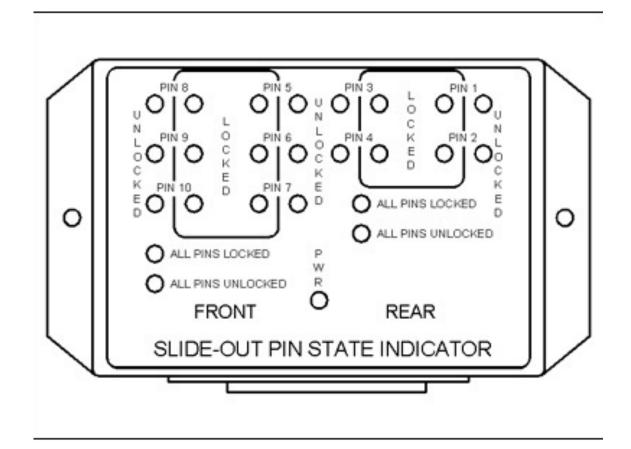
• GEN I SLIDE OUT 2000-2002



 LOGIC MODULE IS LOCATION SPECIFIC

GEN 1 PIN STATE INDICATOR

LOCATED ON SEPARATE PANEL NOT SHOWN ON LOGIC MODULE



GENERATION II SLIDE OUT 2002-2004



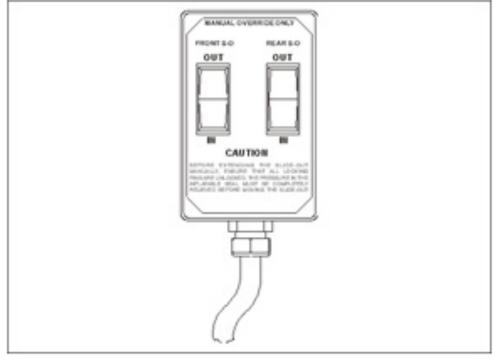
PIN STATE SHOWN ON LOGIC MODULE

GEN 3 SLIDE OUT

2004-2006



NEW POSTION SENSORS BYPASS TOOL



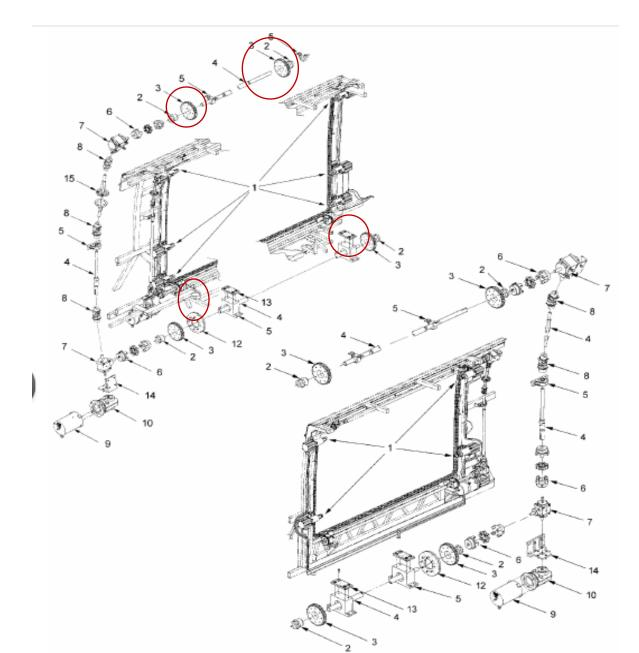
GEN IV SLIDE OUT



MULTIPLEX MODULES MADE BY VOLVO

SAME MODULES THAT ARE ON COACH

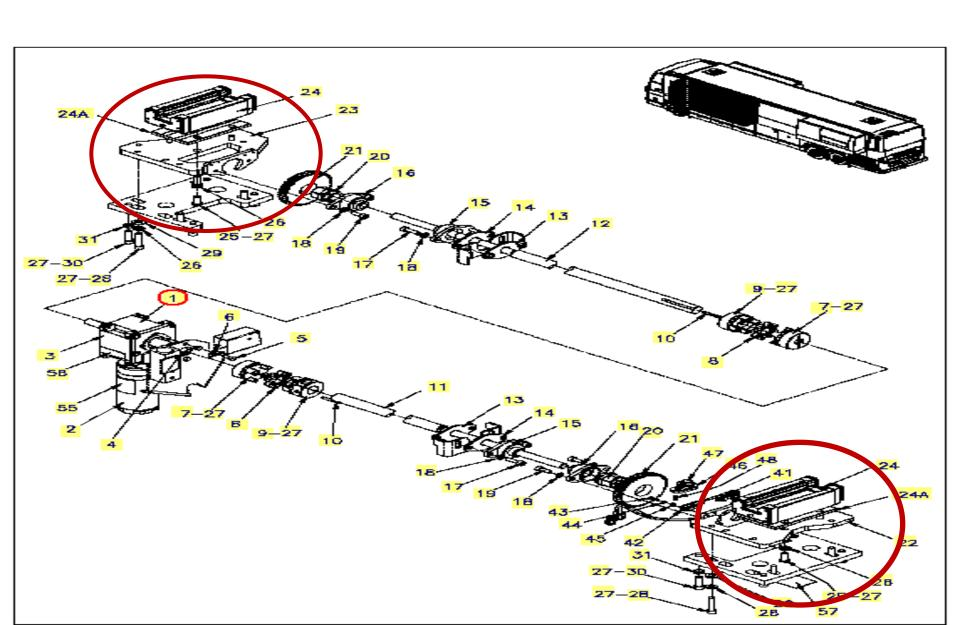
MECHANICAL COMPONENTS GEN 1-3





PREVOST

GEN IV MECHANICAL COMPONETS



TIPS FOR MAINTAINENCE



PNEUMATIC CONTROL VALVE



LINEAR TRANSDUCER

This component applies to gen 1&2. Do not store any material around it.






PIN POCKETS

INSPECTION AND CLEANING



- LOOK FOR DEBRIS IN PIN
- CLEAN WITH SCOTCHBRITE PAD
- WIPE AND LUBE WITH DRY GRAPHINE SPRAY



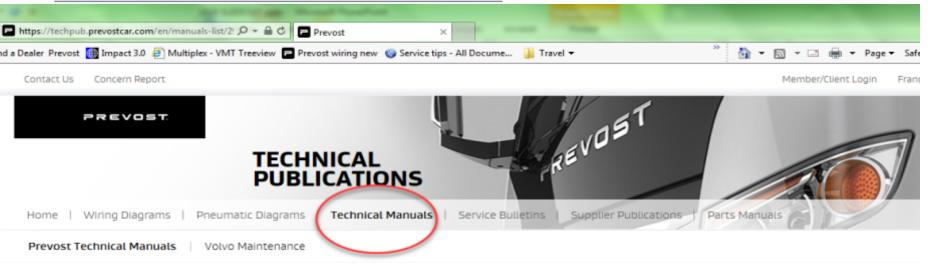


DON'T DO



INFORMATION RESOURCES

HTTPS://TECHPUB.PREVOSTCAR.COM



Prevost Technical Manuals



QUESTIONS?





PREVOST